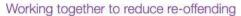


PROJECT SUMMARY

KIRKHAM

M. Musiol K. Wood, A. Bennett

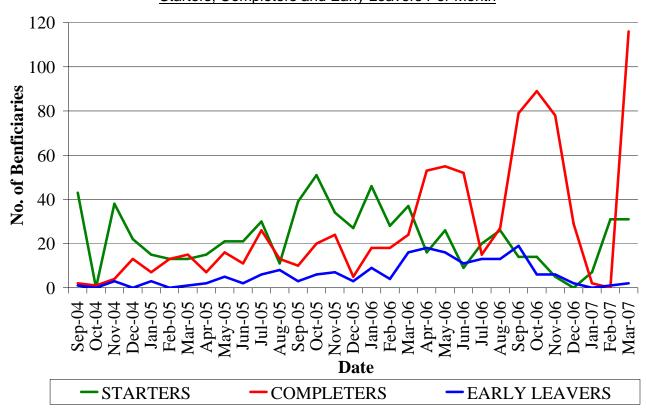












Starters, Completers and Early Leavers Per Month

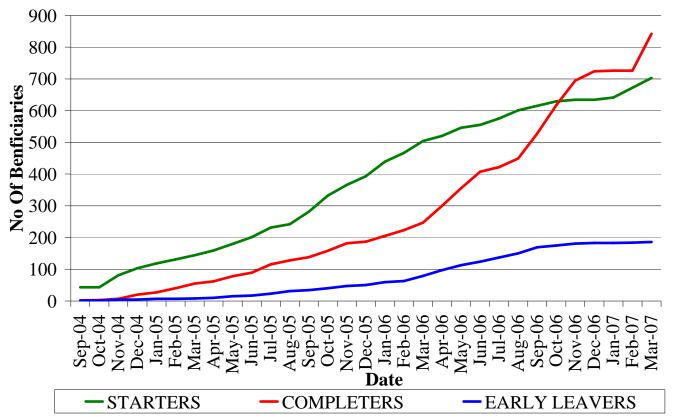
- o Most months, Kirkham started between 10 and 40 beneficiaries on the PS Plus 2 project.
- Up until the last 7 months of the project (project closure), no more than 60 beneficiaries were completing the PS Plus 2 project per month.

Research and Statistics Team PS Plus 17/10/08 Page 2 of 20









Cumulative Starters, Completers and Early Leavers

- o Over 700 beneficiaries were started on PS Plus 2 in Kirkham.
- Over 1000 beneficiaries finished in Kirkham 842 completed the project and 186 left the project early.

Research and Statistics Team PS Plus 17/10/08 Page 3 of 20







Unknown; 3; 2% Disengaged; 36	Other reasons given for beneficiaries I early:	eaving the project
Transferred to Non PS Plus Establishment; 25;	Reason for leaving	No. of beneficiaries
13%	Unknown	16
	No ETE needs	4
	No work can be done before end of project	3
No Assistance	Failed to attend	2
Required; 27; 15%	^{34; 18%} To many security issues	2
	Completed project	1
	Discharged	1
Decided not to	Full time employment found elsewhere	1
continue on	Not enough time to work with	1
Project; 28; 15% Absconded; 33;	Project Completer	1
18%	Returning to benefits on release	1
	Risk assessment not completed	1
	TOTAL	34

Reasons for Early Leavers

• Of the 186 beneficiaries who left the project early, 19% (36) were disengaged.

o 18% (33) of early leavers absconded.

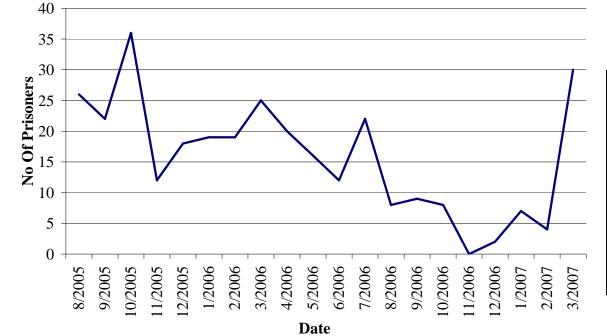
Research and Statistics Team PS Plus 17/10/08 Page 4 of 20







Non-Starters Per Month



Reasons for prisoner not being started

Reason	No. of Beneficiaries	
Does not require PS Plus services at this time	149	
Transferred to non PS Plus establishment	115	
Does not wish to be considered for PS Plus at this time	39	
Transferred before assessment entered	22	
Does not meet required eligibility criteria	2	
Other	2	

o Most months, less than 25 prisoners were seen and deemed unsuitable for the project.

o In total, over 300 prisoners were not started on the PS Plus 2 project in Kirkham.

 149 of the prisoners not started in Kirkham did not require PS Plus Services and 137 prisoners transferred before being started on the project (22 transferred before the assessment entered and 115 to a non-PS Plus establishment).

Research and Statistics Team PS Plus 17/10/08 Page 5 of 20







Ethnic Breakdown of prisoners not started		Nationality of Prisoners Not Started			
	White Other, 6, 2%	Mixed Race, 1, 0%			
Black British, 8,2%					
British, 10, 3%			White - British,	Nationality	No. of beneficiaries
, ,			157, 48%	United Kingdom	258
				Unknown	65
				Pakistan	2
				Italy	1
				Irish Republic	1
				Iraq	1
				Greece	1
Unknown, 147,				TOTAL	329
45%					

- The majority of the prisoners not started on the PS Plus project were White-British (48%) and from United Kingdom (78%).
- The ethnic origin for 45% and the nationality of 1 in 5 of the prisoners not started was unknown.
- Ethnic minorities account for 8% (25) of the prisoners not started.

Research and Statistics Team
PS Plus
17/10/08

Page 6 of 20

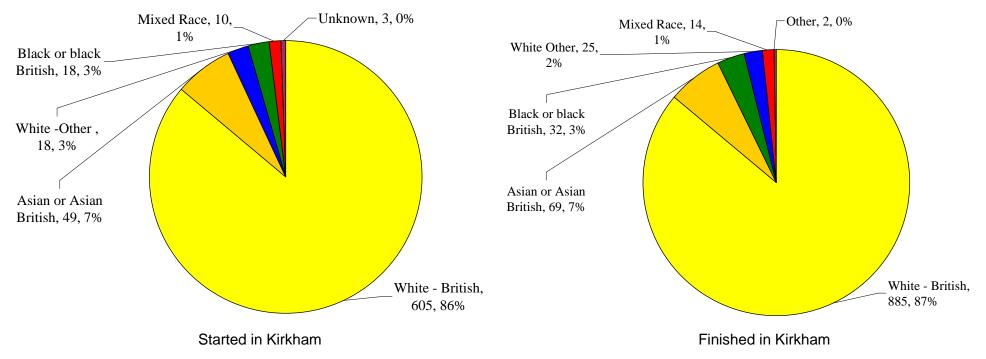






Beneficiaries Started On PS Plus

Ethnic Breakdown of Beneficiaries in Kirkham



- o 86% (605) of the beneficiaries started and 87% (885) of the beneficiaries who finished in Kirkham were White-British.
- 14% (95) of the beneficiaries started and 13% (140) of the beneficiaries who finished in Kirkham were from ethnic minorities.

Research and Statistics Team
PS Plus
17/10/08

Page 7 of 20







Nationality Breakdown of Beneficiaries in Kirkham

	Starting in Kirkham		
Nationality	No. of beneficiaries		
United Kingdom	465		
Unknown	109		
Other	88		
Britain	25		
Pakistan	5		
England	3		
Irish Republic	1		
India	1		
South Africa	1		
Zimbabwe	1		
Oman	1		
China	1		
Greece	1		
Scotland	1		
TOTAL	703		

Finishing in Kirkham		
Nationality	No. of beneficiaries	
United Kingdom	667	
Not Known	188	
Unknown	134	
Britain	25	
Pakistan	4	
England	2	
Irish Republic	2	
China	1	
Greece	1	
South Africa	1	
Oman	1	
India	1	
Zimbabwe	1	
TOTAL	1028	

- 70% (494) of the beneficiaries who started in Kirkham stated that their Nationality is United Kingdom, British, English or Scottish.
- o 68% (694) of the beneficiaries who finished in Kirkham stated that their Nationality is United Kingdom, British or English.

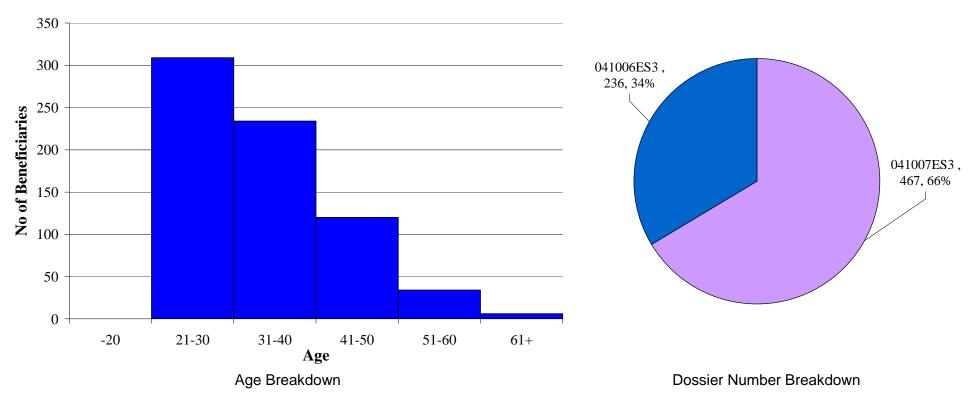
Research and Statistics Team PS Plus 17/10/08 Page 8 of 20







Age and Dossier Number of Beneficiaries on Starting PS Plus 2

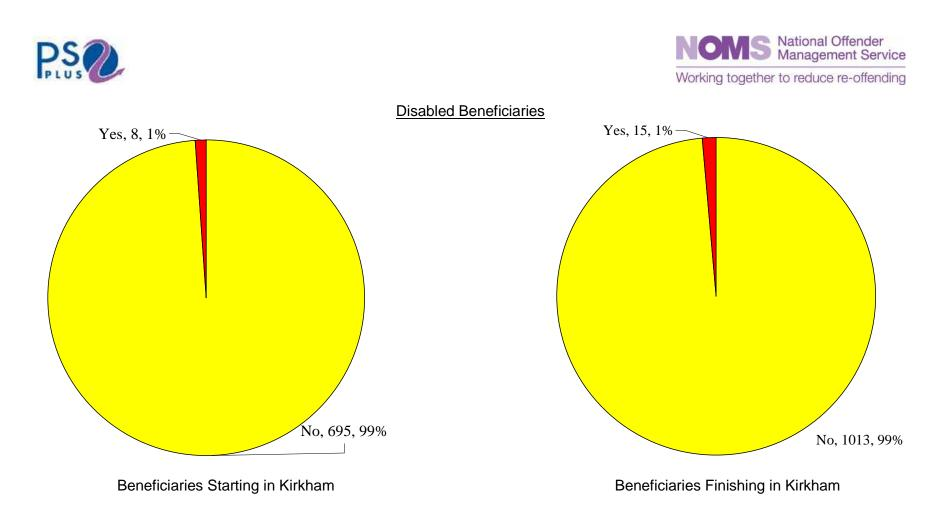


• The average (mean) age of the beneficiaries started in Kirkham is 33 years and 8 months. The average (mode) age group is 21 – 30 years old.

o 66% (467) of the beneficiaries are in the ESF Group 041007ES3 (male beneficiaries aged 28 and over).

Research and Statistics Team PS Plus 17/10/08 Page 9 of 20





- o 8 of the beneficiaries who started in Kirkham were classified as being disabled.
- 15 of the beneficiaries who finished in Kirkham were classified as being disabled.

Research and Statistics Team
PS Plus
17/10/08

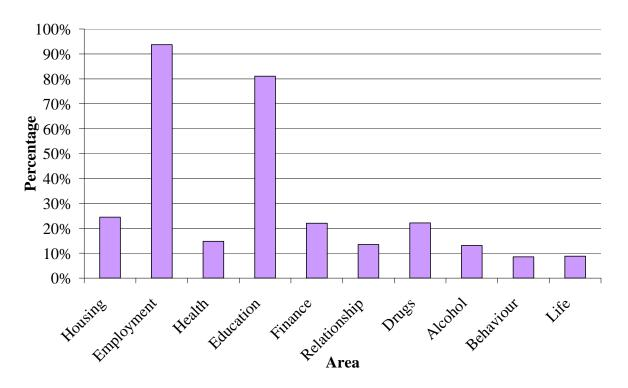
Page 10 of 20







Needs of the Beneficiaries Started in Kirkham



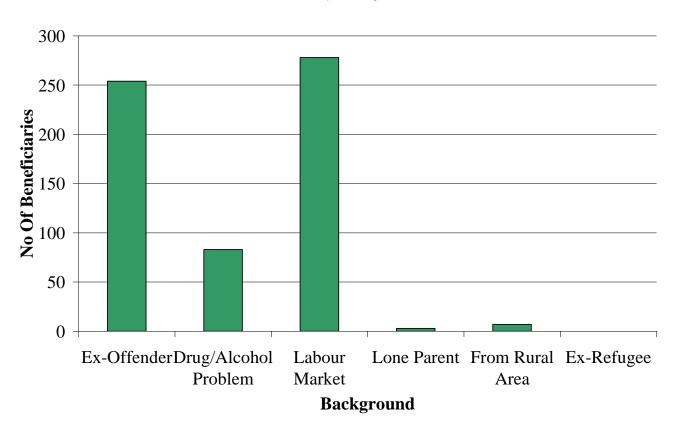
- o Over 90% of the beneficiaries who started in Kirkham needed help with employment.
- o Over 80% of the beneficiaries who started in Kirkham needed help with education.
- o Over 20% of the beneficiaries who started in Kirkham needed help with housing issues.

Research and Statistics Team PS Plus 17/10/08 Page 11 of 20









Beneficiary Background

- o Over 250 of the beneficiaries who started in Kirkham were ex-offenders.
- o Approximately 80 of the beneficiaries who started in Kirkham had a drug or alcohol problem.

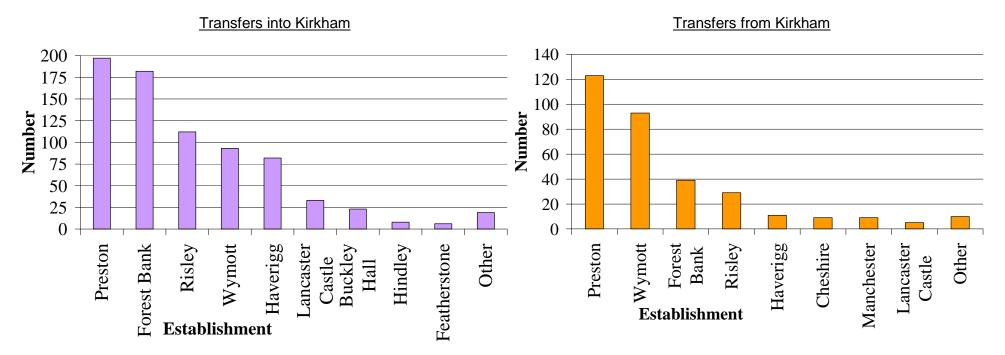
Research and Statistics Team PS Plus 17/10/08 Page 12 of 20







Transfers from other PS Plus Establishments



• 755 beneficiaries have transferred into Kirkham – 50% transferred to Kirkham from Preston and Forest Bank.

o 328 beneficiaries have transferred from Kirkham – 66% transferred from Kirkham to Preston and Wymott.

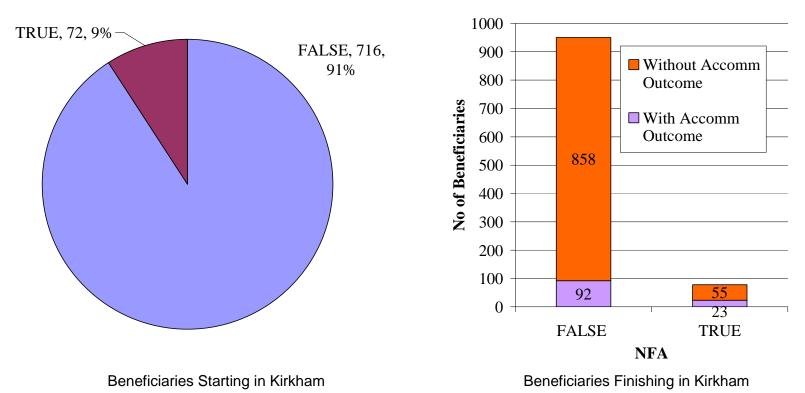
Research and Statistics Team PS Plus 17/10/08 Page 13 of 20







Beneficiaries that have No Fixed Abode



o 9% (72) of the beneficiaries started in Kirkham were classed as having no fixed abode on starting the project.

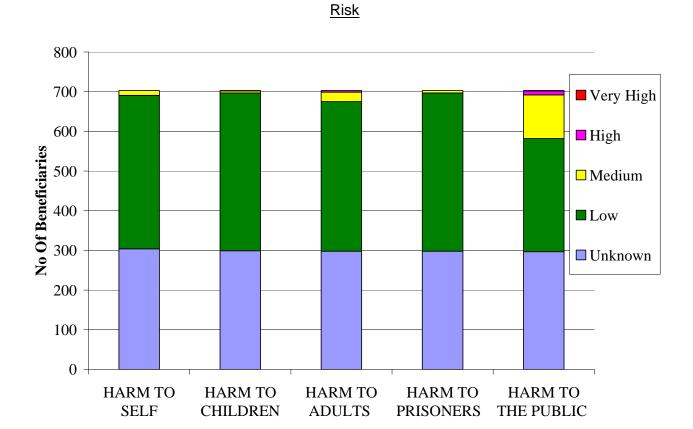
 78 beneficiaries were classed as having no fixed abode on finishing the project. Of these, 23 had an accommodation outcome secured.

Research and Statistics Team PS Plus 17/10/08 Page 14 of 20









- For approximately 300 beneficiaries, the level of risk of harm is unknown.
- Where risk is known, the majority of the beneficiaries are low risk prisoners.

Research and Statistics Team PS Plus 17/10/08 Page 15 of 20







Soft Outcomes Gained

Soft Outcome	No. of beneficiaries	Soft Outcome	No. of beneficiaries
IAG Assistance	142	Fresh Start Interview	7
Non-NVQs Gained While In Prison	118	Progress To Work Program	5
Job Club	56	CV Written on Own	4
Accessed Beneficiary Fund	50	Fresh Start Program	4
CV Assisted	46	Progress To Work Interview	4
Job Interview	45	Other Motivational Program	2
Attended ECDL	39	Temporary Accommodation	2
Rent Arrears Addressed	37	Debt Management	2
NVQs Gained While In Prison	36	New Deal Program	1
FE College Interview	21	Homeless Interview Secured	1
Advice On Disclosure	19	FOR Motivational Program	1
Work Experience In Custody	14	New Deal Interview	1

o 657 soft outcomes were gained by Kirkham beneficiaries.

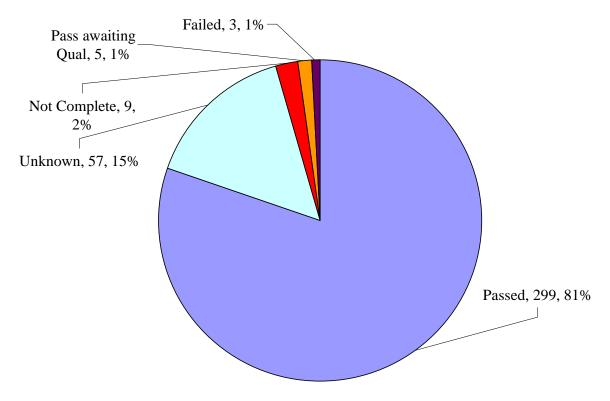
- 102 beneficiaries had IAG assistance.
- 63 beneficiaries gained assistance writing a CV.
- Beneficiaries in Kirkham attended 42 interviews Further Education, Fresh Start, Homeless, Job, New Deal and Progress to Work interviews.
- o 25 beneficiaries gained Advice on Disclosure.

Page 16 of 20









Exam Results

- o 82% (304) of the exams taken were passed.
- Only 3 exams were failed.

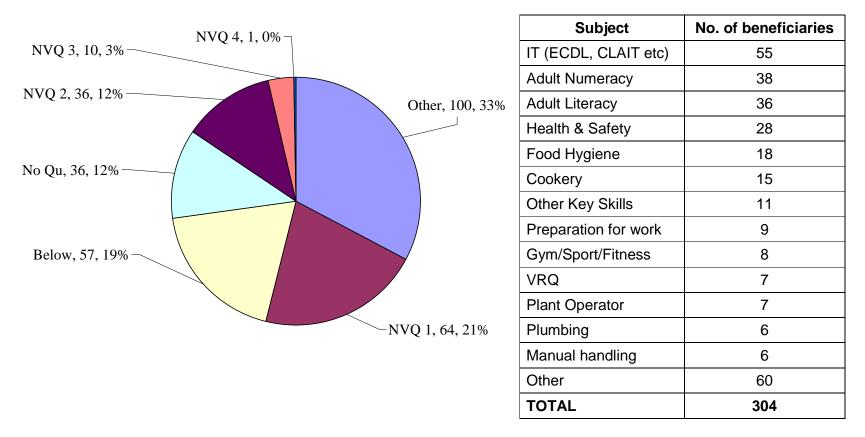
Research and Statistics Team PS Plus 17/10/08 Page 17 of 20







NVQ Equivalence for Passed Subjects



- o 111 NVQ levels 1 and 2 have been gained by beneficiaries in Kirkham.
- o 74 adult literacy and numeracy courses have been passed by beneficiaries in Kirkham.

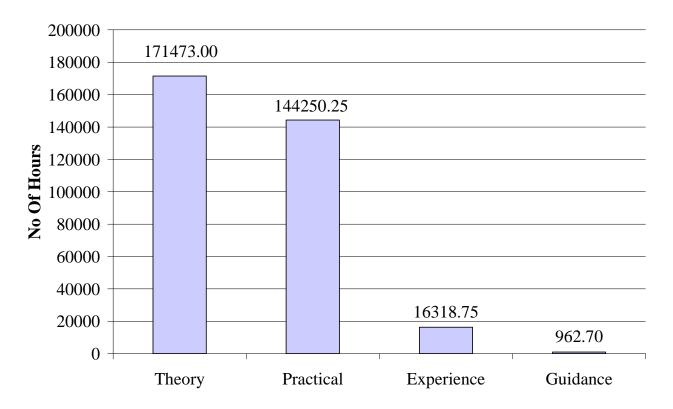
Research and Statistics Team PS Plus 17/10/08 Page 18 of 20







Timesheet Hours



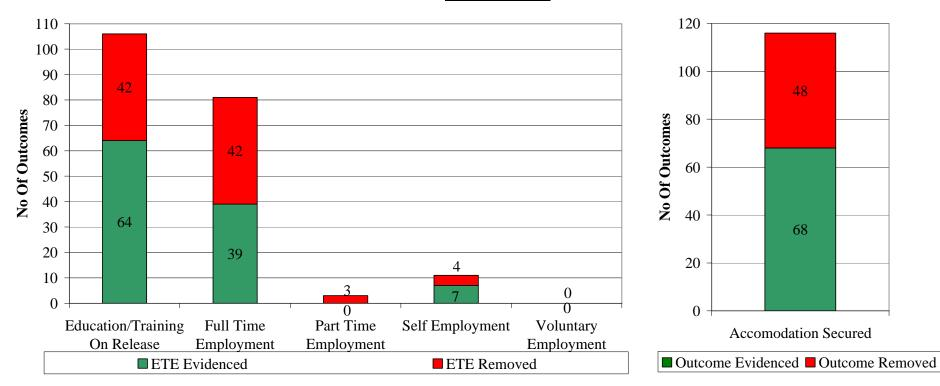
- o 333,001 hours were collected from PS Plus beneficiaries.
- o 171,473 (51%) of the hours collected were for gaining experience.

Research and Statistics Team PS Plus 17/10/08 Page 19 of 20









Hard Outcomes

- 201 hard education, training and employment (ETE) outcomes have been recorded at Kirkham with evidence for 110 of these outcomes (55% evidence for outcome rate).
- 116 hard accommodation outcomes have been recorded with evidence for 68 outcomes (59% evidence for outcome rate).

Research and Statistics Team PS Plus 17/10/08 Page 20 of 20

